

#### Imperative. / Загадны лад.

(+) Positive and (–) negative sentences. Сцвярджальныя і адмоўныя

сказы.

<b>Open</b> your books!	Don't open your books!
Jump!	Don't jump!
Run!	Don't run!

#### The verb "to be". / Дзеяслоў «быць».

(+) Positive sentences.
Сцвярджальныя сказы.

Full form. Поўная форма.	Short form. Скарочаная форма.
I am happy.	I'm happy.
You <b>are</b> happy.	You' <b>re</b> happy.
He <b>is</b> happy.	He's happy.
She <b>is</b> happy.	She's happy.
It is happy.	It's happy.
We <b>are</b> happy.	We're happy.
They <b>are</b> happy.	They're happy.

<b>(–) Negative sentences.</b> Адмоўныя сказы.			
Full form.	Short form.		
Поўная форма.	Скарочаная форма.		
I <b>am not</b> sad.	I'm not sad.		
You <b>are not</b> sad.	You <b>aren't</b> sad.		
He <b>is not</b> sad.	He <b>isn't</b> sad.		
She <b>is not</b> sad.	She <b>isn't</b> sad.		
It is not sad.	It <b>isn't</b> sad.		
We <b>are not</b> sad.	We <b>aren't</b> sad.		
They <b>are not</b> sad.	They <b>aren't</b> sad.		

(?) Questions and short answers. Пытальныя сказы і кароткія адказы.

Are you from Britain? - Yes, I am. Yes, we are. / No, I'm not. No, we aren't.
Is he from Britain? - Yes, he is. / No, he isn't.
Is she from Britain? - Yes, she is. / No, she isn't.
Is it from Britain? - Yes, it is. / No, it isn't.
Are they from Britain? - Yes, they are. / No, they aren't.

### **Useful phrases**

What's your name? Як цябе завуць?
How old are you? Колькі табе гадоў?
I'm eight. Мне восем гадоў.
How are you? Як справы?
I'm fine / OK. У мяне ўсё добра.
Where are you from? Адкуль ты?
I'm from Belarus. Я з Беларусі.

How is your mum? Як твая мама?
She's very well. У яе ўсё вельмі добра.
She's not very well. Яна не вельмі добра сябе адчувае.

What's this? Што гэта? This is my cat. Гэта мой кот.

I've got a mum. У мяне ёсць мама. He's got black hair. У яго чорныя валасы. I haven't got a parrot. У мяне няма папугая. Have you got a cat? Ці ёсць у цябе кот? I can run. Я ўмею бегаць. I can't jump. Я не ўмею скакаць. Can a dog swim? Ці ўмее сабака плаваць?

I like sweets. Я люблю цукеркі. I don't like fish. Я не люблю рыбу. Do you like milk? Ці любіш ты малако?

Come in, please! Заходзьце, калі ласка! Don't worry! Не хвалюйся! How many? Колькі? What a pity! Шкада! I'm sorry. Прабачце мне.

What colour? Якога колеру?

What's the weather like today? Якое сёння надвор'е?

What's your phone number? Які нумар твайго тэлефона?

# АНГЛІЙСКАЯ МОВА

Вучэбны дапаможнік для **3** класа ўстаноў агульнай сярэдняй адукацыі з беларускай мовай навучання

У дзвюх частках

## Частка 2

Дапушчана Міністэрствам адукацыі Рэспублікі Беларусь

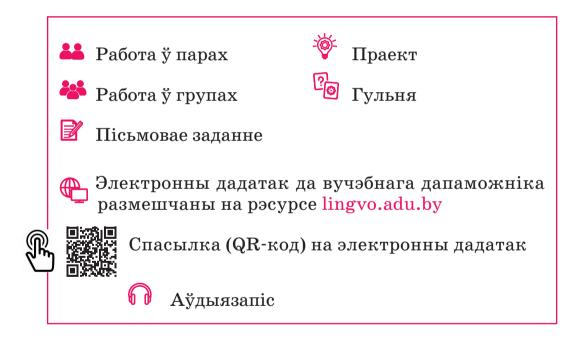
2-е выданне, перагледжанае і дапоўненае



УДК 811.111(075.2=161.3) ББК 81.2Англ-922 А64

Аўтары: Л.М. Лапіцкая, А.І. Калішэвіч, Т.Ю. Сеўрукова, Н.М. Седунова

Рецэнзент: настаўнік англійскай мовы вышэйшай кваліфікацыйнай катэгорыі дзяржаўнай установы адукацыі «Гімназія № 7 г. Мінска» *Н.В. Бляхнік* 



ISBN 978-985-06-3588-4 (ч. 2) ISBN 978-985-06-3541-9 © Афармленне. УП «Выдавецтва "Вышэйшая школа"», 2023

# Contents

<b>UNIT 5.</b> Food	4
<b>UNIT 6.</b> My home	29
UNIT 7. In the lesson.	56
UNIT 8. Seasons.	85
UNIT 9. I love animals	116
Vocabulary	141

# UNIT 5. Food.

## Lesson 1. We eat it.

### 1. 🚢 🔁 Picture dictionary.



2. 
Comparison Content of Content



Yoghurt is yummy.





Jam and juice jump.




3. Play the "Eat or drink" game.

Model. A: Bread. – B: We eat bread.

4

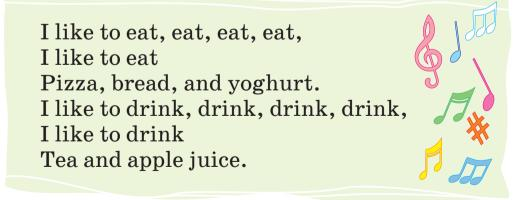
A: Yes. Jam. – B: We drink jam. A: No. We eat jam. Tea. – B: We drink tea.

4a. Read the letters the pets write, find mistakes, and correct them. Прачытай лісты, якія пішуць жывёлы, знайдзі памылкі і выпраў іх.



4b. 🚢 Speak for Rose and Lucky correctly.

5a. O Look, listen, and point to the pictures (ex. 1).



**5b. 4** Read and sing the song.

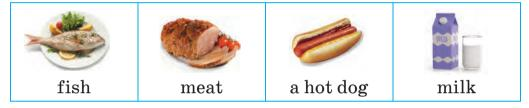
**5c.** Make up your song. Use the words from ex. 1.

6. Complete and write 5 sentences. Use the words from ex. 1.

I eat ... I drink ...

#### Lesson 2. I like tea.

1. 🚢 🗳 Picture dictionary.




2. 
Conversion Conversio Conversion Conversi

I eat meat and I drink tea.





**3a.** Look, read, and guess: <u>What does Susie say?</u> Што гаворыць Сьюзі?





**3b. 4** Speak about you.

Model. A: I like pizza. And you? – B: I like meat. And you? – A: ...

#### **3c. L** Speak about cats and dogs.

Model. Cats like fish. They like ...

Liz: What's this? Mike: It's jam. I like jam.





Eat me!

Liz: Look! A magic tree! Mike: Wow! Yummy! Liz: I like pizza. Mike: I like white bread. Liz: I like brown bread. Mike: I like yoghurt. Liz: I like coffee. Mike: I like tea.

Liz: Oh! My nose! Mike: Help! My ears!





Liz: Thank you! Mike: I like juice.

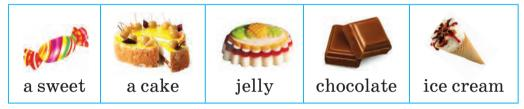
4b. Read together with a) your teacher; b) your group: group 1 – Mike, group 2 – Liz, group 3 – magic food, then exchange your roles.

**4c. 4e** Practise and perform at the Readers' Theatre.

5. Write 5 sentences about you (see ex. 3b).

### Lesson 3. A sweet princess.

1. 🚢 🔁 Picture dictionary.



#### **2a. 1** Look, listen, and point to the pictures.



– Have some (крыху) chocolate, please.

– Thank you. It's yummy.

I like it. I like it.

-Have some ice cream, please.

Thank you. It's yummy.I like it. I like it.

- Have some coffee, please.

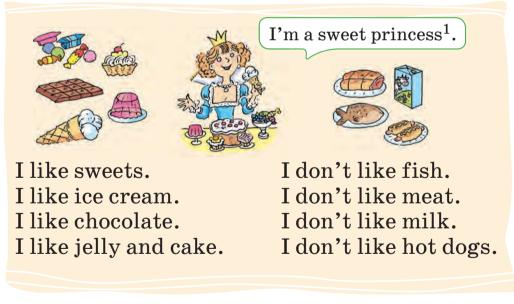
- No, thank you. I don't like it. Yuck!

#### **2b. L** Read and say the chant.

2c. Look, read, and guess: <u>What does Mrs Read</u> say? Што гаворыць місіс Рыд?



**3a.** O Look, listen, and point to the pictures. Think of a title for the story.



#### 3b. 🚢 Read the story.

<sup>1</sup> a sweet princess – прынцэса-ласуха

4. 
 Control Contro Control Control Control Control Control Control Control Control

Cakes and coffee can climb the cook.





I like ice. It's nice.

ce

5a. Speak about you.

Model. I like juice. I don't like coffee.

5b. Listen to your classmates and answer: <u>What's</u> your classmates' favourite food and drink? Якія ў тваіх аднакласнікаў любімыя ежа і напітак?

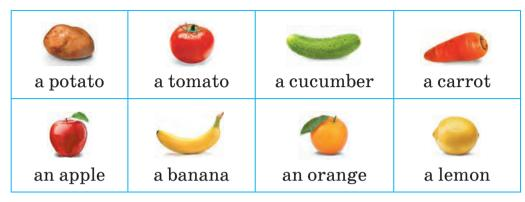
6. Write what the sweet princess says. Напішы, што гаворыць прынцэса-ласуха.

```
I like ... I don't like ...
```

jelly meat sweets pizza tea juice jam ice cream hot dogs

# Lesson 4. Do you like carrots?

## 1. 🚢 🔁 Picture dictionary.



**2a.** Crammar secret. Look at the words in ex. 1 and guess why the article is <u>an</u> or <u>a</u>.

an apple a banana

2b. Look and answer: <u>What has she got?</u> Што ў яе ёсць?

Model. She's got an apple, ...





#### 3a. 🞧 Listen, read, and say the chant.

Potatoes and tomatoes, Cucumbers and carrots. Do you like carrots?




Yes, I do!

Apples and bananas, Oranges and lemons. Do you like lemons?



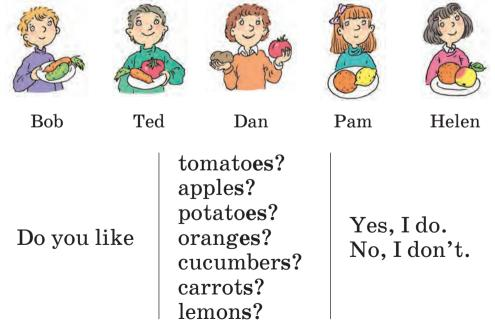
No, I don't!

**3b.** Look, read, and guess: <u>What does Mrs Read</u> say? Што гаворыць місіс Рыд?



4. Look at the pictures, read the model, and play "A guessing game".

Model. A: Do you like carrots? – B: Yes, I do. A: Do you like tomatoes? – B: No, I don't. A: You're Bob.– B: Right!



# I like cakes, too.

5a. 🞧 🚢 Listen, read, and learn the rhyme.





Fish, I don't like you!


- 5b. 👪 📝 Make up your rhyme and write it down.
- 6. Write 6 questions to ask your friend (see ex. 1).

Model. Do you like potatoes?

Yummy, yummy, yummy, I like sweets in my tummy<sup>1</sup>.

# Lesson 5. Going to the shop.

#### 1. 🚢 🔁 Picture dictionary.



<sup>1</sup> tummy – жывот

2. 
Constant Constant

Chocolate and cheese are for chickens and children.





Budgies don't like sausages. But: girl, give.

ch

<mark>3a. </mark> Listen, read, and answer: <u>What does the cat</u> <u>like?</u> Што любіць кошка?

I'm hungry. I've got sausages. I've got cheese. I've got chicken. I've got eggs. Yummy!





Hello, Mike!
How are you?
I'm fine, thank you. And you?
I'm OK.
How's your mum?

1

- She's fine. Thanks.

Wow! I like sausages! I like cheese! I like chicken! I like eggs! Yummy!





Oh, no! I haven't got sausages! I haven't got cheese! I haven't got chicken! I haven't got ... Susie!

#### **3b.** Act out the story.

#### 4a. 🞧 🚢 Look, listen, and read the talk.

Liz: Have you got apples? Shop assistant: Yes, sure. Liz: Six apples, please. Shop assistant: Here you are. Liz: Thank you. Have you got milk? Shop assistant: Yes, sure. Liz: Milk, please. Shop assistant: Here you are. Liz: Thank you. Goodbye. Shop assistant: Goodbye.



#### 4b. 🚢 Play "A shop" game.

5. I Write sentences about the food in your fridge. Напішы сказы пра ежу ў тваім халадзільніку.

Model. 1. I've got soup. 2. I haven't got carrots.

## Lesson 6. Seals eat ice cream.

**1.**  $\bigcirc$   $\textcircled{}^{\oplus}$  Letter secrets. Listen, read, and answer: What's the common sound in each phrase? What letters stand for the sound?



Seals eat ice cream.

Can you see three green sweets in the sea?



2. Read the new words in pairs, and then with your class.





deep

see

a coral reef



an eel



beef

0

16



----

a seal

sea



in the sea



a dream







But: bread

Great!

# **3a.** Look at the pictures (ex. 3b). <u>What can you</u> see? <u>Who can you see?</u> <u>Што ты бачыш?</u> <u>Каго ты бачыш?</u>

Model: 1. I can see three seals / a coral reef. The seals are in the sea. / The coral reef is blue and pink. ...

**3b.** O Listen, read, and answer: <u>Who sees the</u> <u>dream? Хто сніць сон?</u>

#### Seals eat ice cream

Susie: Three seals are in the sea. Can you see? Can you see? Lucky: Yes, I can. I can see three seals in the deep blue sea.



Susie: Three seals and an eel are at a cafe "Dream" in a coral reef.

The little seal wants<sup>1</sup> ice cream,

The big seals and the eel want beef.





Lucky: They want ice cream and beef at the cafe "Dream" in a coral reef! That's funny, and it cannot be! We can't have cafes in the deep blue sea!

Susie: Three green sweets are in the sea.

They can swim! Can it be? Lucky: Can sweets swim in the deep blue sea?! No! That's funny! And it cannot be!



<sup>1</sup>wants – хоча





Susie: Look! I can see Pam and her family at a cafe "Dream"! Pam's got sweets and ice cream. Her dad's got bread and meat, And her mum's got a cake to eat. Lucky: That's great! That's fine! I can see! It's Pam, her family, you, and me!

**3c.** Read together with a) your teacher; b) your group: group 1 – Susie, group 2 – Lucky, then exchange your roles.

4. Get ready in pairs, and then take part in a readers' contest.

5a. A Read the poem summary, find 3 mistakes, and correct them. Прачытайце сціслы змест верша, знайдзіце тры памылкі і выпраўце іх.

- 1. The poem is about three seals, an eel, three green sweets, Pam, her dream, her family, Lucky, and Susie.
- 2. Three seals are in the sea.
- 3. Three seals and an eel are at a cafe "Dream" in a coral reef.
- 4. The little seal wants beef.
- 5. The big seals and the eel want ice cream.
- 6. The seals and the eel see three green sweets in the sea.
- 7. Lucky and Susie can see Pam and her family at a cafe "Dream".
- 8. Pam's got ice cream, her dad's got bread and meat, and her mum's got a cake.

**5b.** In the poem summary (ex. 5a): 1) P1, read all the words with the letters "ee"; P2, follow and check; 2) P2, read all the words with the letters "ea"; P1, follow and check.

6. Read and then write the pairs of rhyming words. Прачытай, а потым напішы пары слоў, якія рыфмуюцца.

seal	ice cream	beef
meat	eel	sweet
reef	dream	

20

# Lesson 7. At Peter's cafe.

# **1a.** Chisten, read, and answer: <u>What does the</u> <u>chicken like?</u> Што любіць кураня?



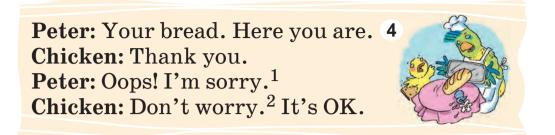
Welcome to the cafe! I've got fish, meat, tea, sausages and potatoes, bread and cheese. Boys and girls, come in, please!

Peter: Come in and sit down, please!
Chicken: Thank you, Peter.
Peter: Have some meat, please. Yummy. M-m-m.
Chicken: Meat! No, thank you. I don't like meat. Yuck!





**Chicken:** I like bread. Have you got bread? **Peter:** Bread? Sure.



**1b.** Read together with a) your teacher; b) your group: group 1 – Peter, group 2 – Chicken, then exchange your roles.

**1c. A** Read and number the sentences in the correct order.

<u>Model.</u> 1 – C.

- A. No, thank you. I don't like meat.
- B. Have you got bread?
- C. I've got fish, meat, tea, sausages and potatoes, bread and cheese.
- D. Sure. Your bread. Here you are.
- E. Come in and sit down, please!
- F. Have some meat, please.
- G. Thank you.

#### 1d. 🚢 Act out the story. Use ex. 1c.

```
<sup>2</sup>Don't worry. – Не хвалюйся.
```

<sup>&</sup>lt;sup>1</sup> I'm sorry. – Прабач мне.

2a. Look and answer: <u>What has Peter got on the</u> menu? Што ў Пітэра ў меню?

Model. He's got fish.



# 2b. 🏜 Read, look at the menu, and count: <u>How</u> much is the bill? Колькі каштуе заказ?

You: Hello!
Peter: Hi! Come in, please. Sit down.
You: Thank you. Fish and potatoes, please.
Peter: Have some cheese. It's yummy.
You: OK. Fish, cheese and potatoes.
Peter: And to drink?
You: Coffee, please.
Peter: OK.
Peter: Your fish, cheese, potatoes, and coffee.
You: Thank you.

#### **2c. A** Role-play "At the cafe".

<sup>1</sup>£ (фунт) – знак брытанскай грашовай адзінкі – pound: 1 pound, 2 pounds

5

### **3. Draw and write your menu.**

# Lesson 8. Help the chicken.

**1a. 1a** Look, listen, and say the number of the picture.



#### L

Peter: Welcome to the cafe. Come in. Sit down, please.
Fox: Thank you.

#### 2

Peter: Have some lemons, please.Fox: No, thank you. I don't like lemons.Peter: Have some apples, please.

Fox: Apples? No, thank you. I don't like apples.Peter: Have some bananas, please.Fox: Bananas? I don't like bananas, thank you.

#### 3

Fox: I like chicken. Have you got chicken? Peter: Chicken? Sorry, I haven't got chicken.

#### 4

Fox: Oh, I see a chicken. Thank you, Peter. Goodbye! Chicken: Oh, no! Help! Help!

**1c.** Read together with a) your teacher; b) your group: group 1 – Peter, group 2 – Fox, group 3 – Chicken, then exchange your roles.

1d. 💒 Act out the story.

2a. 🚢 Role-play "Treat the fox".

Pupil: Hello, Fox! How are you?
Fox: I'm hungry (галодная).
Pupil: Have some meat, please.
Fox: Thank you. I like meat.
Pupil: Have some bananas, please.
Fox: No, thank you. I don't like bananas.


**2b.** Write your role-play "Treat the fox".

# Lesson 9. Getting ready for a picnic.

**1.** Make up the poem "Yummy, yummy" about you.

**2.** Get ready for a picnic. Go to the shop. Make up dialogues (see Lesson 5, ex. 4a).

3. Look, read, and guess what the sentences mean.



#### 4a. 🚢 Read and solve the riddles.

- 1. We drink it. It's brown. It's sweet<sup>1</sup>.
- 2. We eat them. They're pink. They aren't sweet. Cats like them. Dogs like them.
- 3. We drink it. It's yellow. It's sweet.
- 4. We eat them. They're white and yellow.
- 5. It's got potatoes, carrots, meat, and water. We eat it.

<sup>&</sup>lt;sup>1</sup> sweet – салодкі

6. It's got sausages or meat, cucumbers, tomatoes, and cheese. We eat it.

# 4b. Make up your riddles. <u>What</u> have you got for the picnic? Што ў цябе ёсць для пікніка?

5. <sup>®</sup> Do the project "A Picnic Basket". Зрабі праект «Кошык для пікніка».

- Draw a basket with food on a separate sheet of paper. Намалюй кошык з прадуктамі на асобным лістку паперы.
- Write 3 riddles about the food in your basket (see ex. 4a). Напішы 3 загадкі пра ежу ў тваім кошыку (гл. практ. 4a).

# Lesson 10. On a picnic.

1. Present your project.

- A. Put your picture on the board.
- B. Tell the class your riddles about the picnic foods in your basket.
- C. The class solves your riddles and chooses one picnic food from your basket for the class picnic.




27

2. 🏜 Talk to your classmate. <u>Do you like or don't</u> you like your class picnic? <u>Табе падабаецца ці</u> не падабаецца пікнік твайго класа?

Model. I like cake. I don't like cheese.

**3.** The "Picnic fun time" board game.



# UNIT 6. My home.



# Lesson 1. What's this?

### 1. 🚢 🔁 Picture dictionary.



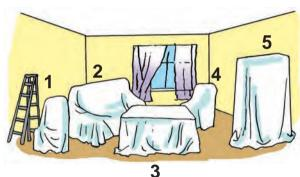
#### 2a. O Look, listen, and point to the pictures in ex. 1.

What's this? - It's a house. What's this? - It's a table. What's this? - It's a bookcase. What's this? - It's a chair. What's this? - It's a bed. What's this? – It's a sofa. What's this? – It's a carpet. What's this? – It's an armchair.

#### **2b. 4** Read and say the chant.

# 3a.Look and guess:What can you see inPeter's house?Што ты бачыш у доме Пітэра?

Model. A: One. What's this? B: It's a chair.



**3b.** O Listen and check your answers.

- **3c. Write about Peter's house.**
- Model. 1. It's a chair.

#### 4. 🚢 Talk to a British friend about your house.

Model. Mike (Liz): Have you got a table? / ...? You: Yes, I have. Mike (Liz): What colour? You: I've got a brown table. / ....

## Lesson 2. My room.

## 1. 👪 🔁 Picture dictionary.



# 2. Comparison Content of Content



The brother likes the computer.




The sister likes the mirror.

### 3. 🚢 Play "A guessing game".

Model 1. A: Have you got a sofa? B: Yes, I have. A: What colour? B: Red.

- A: Have you got an armchair?
- B: No, I haven't.
- A: Room number 2!

B: Right!



Model 2. A: I've got a red sofa and a green lamp. I've got a yellow telephone and a green armchair. I've got a green carpet. B: Room number 3. A: Right! 4. 📝 Write about your room. Напішы пра свой пакой.

Model. I've got a brown bed. I haven't got a sofa.

a bed a sofa a table a bookcase a chair a lamp an armchair a TV a computer a carpet

## Lesson 3. Our classroom.

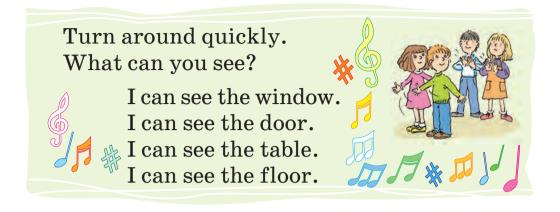
1. 🚢 🔁 Picture dictionary.



**2a. 1** Look, listen, and point to the things in the classroom.



6



- **2b. 4** Read and sing the song.
- **3a.** Look at Mike's classroom and count.

Model. A: How many desks? – B: 4 desks.



### **3b. 4** Play "A guessing game".

Model. A: It's brown. – B: Is it a desk? A: No, it isn't. – B: Is it a bookcase? A: Yes, it is.

#### **3c.** A memory game" about Mike's classroom.

Model. A: They've got a bookcase. They've got a carpet.-B: Right! / Try again!

## 4. Look at the picture (ex. 3a), read, and complete the story with numbers.

Hi, Peter! Hello, Rose! Welcome to my classroom. Look. We've got ... desks and ... little chairs. They are grey. We've got ... big chair. We've got ... bookcase. It is brown. We've got ... blue sofa. We've got ... computers, but we haven't got a TV. And we haven't got a mirror. I like the carpet. It's brown, blue and purple. This is my desk. Sit down, Peter! Sit down, Rose!


#### 5a. 🚢 Speak about your classroom.

5b. 📝 Write sentences about your classroom. Add numbers. Напішы сказы пра свой класны пакой. Дадай лічбы.


1. We've got ... desks and ... little chairs. 2. We've got ... big chair(s). 3. We've got ... bookcase(s). 4. We've got ... sofa(s). / We haven't got a sofa. 5. We've got ... computer(s). / We haven't got a computer. 6. We've got ... TV(s). / We haven't got a TV. 7. We've got ... mirror(s). / We haven't got a mirror.

## Lesson 4. Peter and Susie.

1. 🚢 🕀 Picture dictionary.



## **2a. (**) Listen and point to the pictures one by one.



36

## **2b. 1** Listen and point to the correct picture.

#### **2c. A** Read and match with the correct picture.

- A. Susie is in the room, too.
- B. Peter is on the bed.
- C. Susie is in the bag, too.
- D. Peter is in the room.
- E. Susie is under the desk, too.
- F. Peter is on the bookcase
- G. Peter is under the desk.
- H. Susie is on the bed, too.
- I. Peter is in the bag.
- J. Miaow! Susie is ... not on the bookcase!

### 2d. 🚢 Guess the picture.

Model. A: Where's Peter? – B: He's in the bag. A: Picture 7. – B: Right!

#### 3. 🏕 Play "The last sentence" game. <u>What have</u> you got in your classroom? Што ёсць у вашым класе?

Model. A: We've got a table in our classroom. B: We've got desks in our classroom. C: ...

we – our classroom

#### 4. Play "A memory game".

What have you / we got on your / our desk?

on the table? on the floor? under the chair?

Model. I've / We've got books on my / our desk.

## 5. 📝 Write about the classroom.

The teacher's table is (1) <u>on</u> the floor. The desks are (2) ... the floor too. The chairs are (3) ... the desks. We've got books (4) ... the desks. We've got books (5) ... the bookcase. The computer is (6) ... the desk. The vase is (7) ... the table. We've got a green, yellow, and brown carpet (8) ... the floor. My classroom is nice.



## Lesson 5. Where are my funny pets?

## **1a. 1a** Look, listen, and point to the pictures.

Where's my little hare? Look! Under the chair.
Where's my little fox? Look! In the box.
Where's my little cat? Look! On the bed.
Where's my little bear? Look! On the chair.
Where's my English book? It's here. Look!



1

1b. 🖀 Read and say the chant.

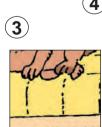
### 2a. 🚢 Look at the pictures and guess what it is.

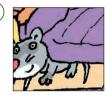
Model. A: Number 1. What's this? B: It's a lamp.

A: Where's the lamp?

B: It's on the table.











**2b. Look** at the pictures in ex. 2c and check your guesses.

Model. A: The lamp is on the table. – B: Right!

**2c. L** Read and find 4 mistakes.



I like my room. It's beautiful. I've got a brown and purple bed, a purple sofa, a purple armchair and a purple chair. I've got a brown table and a pink lamp on the table. I've got a grey TV and a brown bookcase. The TV is on the bookcase. The carpet on the floor is green, purple, brown, and pink.

**2d.** A memory game". Speak about the funny pets.

Model. A: The frog is on the bed. B: Right!

40

### 2e. 📝 Write the sentences. <u>Where are the pets?</u> Дзе знаходзяцца хатнія жывёлы?

Model. 1. The cat is in the bookcase.

- 1. The cat is ... the bookcase.
- 2. The dog is ... the sofa.
- 3. The frog is ... the bed.
- 4. The rat is ... the armchair.
- 5. The rabbit is ... the table.

## Lesson 6. Liz has got a new house.



Mike: Is this your house, Liz? Liz: Yes, it is. Mike: Look! What's this? It's your bed!

Mike: Look! And a sofa! ... And a carpet on the sofa! And an armchair! ... And chairs! Liz: We've got a new house!!! Hooray!



Mike: Let's hide in the bookcase! Dad: Liz! Mike! Where are you? I can't see you.





Mike: Liz! Here! Come on! Liz and Mike: Oh, no! Stop! Stop! Help!!!

**1b.** Read together with a) your teacher; b) your group: group 1 – Mike, group 2 – Liz, group 3 – Dad, then exchange your roles.

2. 🚢 Play "Hide and seek". Пагуляйце ў хованкі.

<u>Model.</u> A: I am ... – B: Under the table. A: No, I'm not. / Yes, I am. – B: ...

**3a. 3a. Bole-play.** Liz's room is in a mess. She asks her mum about her things.



#### Model. Liz: Where's my telephone? Mum: It's on the floor. Liz: Where are my apples? Mum: They're in the bookcase.

#### **3b. 4** Make true sentences about Liz's room.

The telephone		on the floor.
The chairs		in the bookcase
Susie		on the bookcase.
The books	is	under the window.
The computer	are	on the floor.
The apples		on the desk.
The lamp		under the desk.
The carpet		on the bed.

### 4a. 🚢 Speak about the clean room.

Model. The telephone is in the bookcase.



## 4b. Write the sentences about the clean room. Напішы сказы пра пакой, які прыбраны.

The chair is (1) <u>under</u> the desk. The computer is (2) ... the desk. The lamp is (3) ... the desk. The books are (4) ... the bookcase. The telephone is (5) ... the bookcase. The carpet is (6) ... the floor. Susie is (7) ... the carpet.

## **Lesson 7.** Is it Liz's or Mike's room?

 Liz's room with Mike's room.
 How many differences can you find? Колькі адрозненняў вы можаце знайсці?

Model. A: Liz has got a white door. B: Mike has got a brown door.



## 2b. 🚢 Play "A snowball game" about Mike's room.

2a. 🚢 Read and answer: Who is speaking? Хто

a brown bed. And I've got a brown table. I've got a big blue armchair and a blue bookcase. The door and the window are brown. I've got a blue and yellow carpet on the floor. I haven't got a computer. What a pity!<sup>1</sup> But I've got a big TV.

I've got a big room. It's beautiful. I've got

гаворыць?

I like my room!

#### **3a.** Read, find 5 mistakes, and correct the mistakes.

<u>Model.</u> She hasn't got three grey chairs. She's got two grey chairs.

Liz has got a green bed and three grey chairs. She's got a purple desk and a blue lamp. The computer and the telephone are black. She's got a grey bookcase. The door and the window are brown. Liz has got a blue and yellow carpet. Her room is nice.

#### **3b. 4** Tell the correct story about Liz's room.

<sup>&</sup>lt;sup>1</sup>What a pity! – Шкада!

## 4. 📝 Write the sentences.

Model. 1. I've got a desk in my room.

- 1. ivegotadeskinmyroom
- 2. thedeskisblue
- 3.ivegotbooksonthedesk
- 4. ivegotpensonthedesk
- 5. mycatisunderthechair

## Lesson 8. Armchair, Carpet, and Char-the-Car.

#### 1. <sup>O</sup> <sup>C</sup> Letter secrets. Listen, read, and answer: <u>What's the common sound?</u> <u>What letters stand for</u> <u>the sound?</u>

A c**ar**pet and an **ar**mchair **ar**e in a c**ar**.



2. Read the new words in pairs, and then with your class.







char





far

start

46

**3a.** Look at the pictures (ex. 3b). <u>What can you</u> see? <u>Who can you see?</u> <u>Што ты бачыш?</u> <u>Каго ты бачыш?</u>

Model. 1. I can see an armchair and a carpet. They are in a black car. They can see a star. It's far.

An armchair and a carpet are in a car. They want to fly far to a nice star.







Cook: Hello! I'm a cook<sup>1</sup>. My name's Sam. Armchair, Carpet, and Char-the-Car, please, take me far to a nice star.

<sup>1</sup> cook – повар; гатаваць (ежу)

Char-the-Car: Oh, sorry, Cook named Sam.

We've got little place<sup>1</sup> in the car. We can't take you far to a nice





Cook: Please, take me, oh please!

I can cook on the far star for<sup>2</sup> Armchair, Carpet, and you, Char-the-Car.

Char-the-Car: OK. Armchair, can you take potatoes and cakes, carrots, apples, and jam? Carpet, can you sit under Sam?





Cook named Sam, Armchair, Carpet, and Char-the-Car are happy. And they start far to a nice

<sup>1</sup> little place – мала месца <sup>2</sup> for (you) – для (цябе)

star.

**3c.** Read together with a) your teacher; b) your group: group 1 – author, group 2 – Char-the-Car, group 3 – Cook, then exchange your roles.

4. **4** Get ready, and then perform at the Readers' Theatre.

**5.** Read the words with the letter "a" as in the words "acorn", "apple", and "car".

Baby, dad, star, apples, potatoes, armchair, jam, rat, char, cat, snake, car, take, Pam, Kate, Dave, thanks, carpet, granny, cake, start, far, carrots, name, black.

6a. Zeromolete the words with the letters "ar" or the letter "a". Read the words.

F..., c...ke, ch..., r...t, st..., c...t, j...m, t...ke, S...m, c....

6b. Write the pairs of rhyming words (ex. 6a) and read them. Напішы пары слоў, якія рыфмуюцца (практ. 6а), і прачытай іх.



## Lesson 9. Magic Town.

## **1a.** Uisten and answer: <u>Who is speaking?</u> <u>Хто</u> <u>гаворыць?</u>



### **1b. L** Read and complete the stories.

1. Hello! My name's .... I've got a house. It's big. I've got a bed in my house. It's brown. I've got a grey TV, an orange desk and a yellow chair in my room. My computer is on the desk. I've got a brown bookcase. I've got great books in the bookcase. And I've got a table in my house. I like my house.

 $^1$  Goldilocks – Золатавалоска

2. Hello! My name's ... . I've got a little house. I've got a red bed, a red table and three orange chairs. I like my little house.

3. Hi! My name's ... . I've got a house. It's big. I've got a sofa. It's blue and yellow. I've got a bookcase. It's big and brown. I've got a brown table and a blue armchair. I've got a brown bed. I've got a carpet on the floor. It's orange, brown, blue and pink. My house is nice.

2. V Do the project "A house for my favourite character in Magic Town". Зрабі праект «Дом для майго любімага героя ў Чарадзейным горадзе».











- Choose a character and draw a house for him or her. Выберы героя і намалюй для яго ці яе дом.
- Write about the character's house. Напішы пра дом гэтага героя.
- Be ready to present your project. Будзь гатовы прадставіць свой праект.

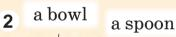
## Lesson 10. Goldilocks.

1a. Look and answer (see ex. 2a): <u>Who can you see</u> in the pictures? <u>What can you see in the pictures?</u> Каго ты бачыш на малюнках? Што ты бачыш на малюнках?

**1b.** Read the new words and the footnotes (зноска).

**2a.** Contension Listen, read, and answer: <u>What does Goldi-</u> <u>locks see?</u> <u>What does Goldilocks like?</u>

**Goldilocks:** What a nice house! It's got two little windows and a big door.







**Goldilocks:** Hello! Oh, a table and three chairs. I'm tired.<sup>1</sup> I want to sit a little.

**Goldilocks:** The big chair isn't good. The middle-sized<sup>2</sup> chair isn't good. The little chair is fine. I like it.

<sup>1</sup> I'm tired. – Я стамілася. <sup>2</sup> middle-sized – сярэдняга памеру **Goldilocks:** And what's this? Three bowls and three spoons. Oh, I'm hungry<sup>1</sup>. I don't like the soup in the big bowl. And I don't like the soup in the middle-



sized bowl. I like the soup in the little bowl. Yum-yum!



Goldilocks: What's in this room? Three beds.

Great! I want to sleep a little.<sup>2</sup> I can't climb the big bed. And I can't climb the middle-sized bed. But I can climb the little bed. I like it. And it's near<sup>3</sup> the window.

5

<sup>1</sup>I'm hungry – я галодная

<sup>2</sup>I want to sleep a little. – Я хачу трошкі паспаць.

<sup>3</sup>near – каля



Mummy Bear: Look! What a mess<sup>1</sup>! Daddy Bear: Who's sat<sup>2</sup> on my big chair? Mummy Bear: Who's sat on my middle-sized chair?

**Little Bear:** Who's sat on my little chair? Where's my soup?

**Daddy Bear:** Who's slept<sup>3</sup> in my big bed?

Mummy Bear: Who's slept in my middle-sized bed? Little Bear: Who's slept in my ...? Look! A girl! Goldilocks: Goodbye, bears!



**2b.** Read together with a) your teacher; b) your group: group 1 – Goldilocks, group 2 – Daddy Bear, group 3 – Mummy Bear, group 4 – Little Bear, then exchange your roles.

<sup>1</sup> What a mess! – Які беспарадак! <sup>2</sup> Who's sat...? – Хто сядзеў..? <sup>3</sup> Who's slept...? – Хто спаў..?

54

### **2c.** 🏕 Perform at the Readers' Theatre.

## **3.** Read and number the sentences in the correct order.

<u>Model.</u> 1 – C.

- A. Goldilocks sits on the little chair.
- B. She likes the soup in the little bowl and eats it.
- C. Goldilocks sees a little house.
- D. She sees three bowls and spoons on the table.
- E. She sees a table and three chairs in the house.
- F. Three bears are in the house.
- G. Goldilocks runs away.
- H. Goldilocks sees three beds.
- I. She can climb the little bed.
- J. The Little Bear sees Goldilocks in his bed.

### 4. 🐸 Act out the story.

**UNIT 7.** In the lesson.

## Lesson 1. I'm a pupil.

1. 🚢 🖱 Picture dictionary.

a schoo	ol an exerci		ise book	a book	a ruler
a rubber	a per	encil case a teacher			
a pencil	٤	n pen	a	bag	a pupil

## **2a. 1** Look, listen, and point to the pictures.

Black, black, a black bag. Red, red, a red ruler. Grey, grey, a grey rubber. And a pink pencil case.



### **2b. L** Read and say the chant.

#### 3. 🚢 Count and say what the animals have got.

<u>Model.</u> They've got a red book, a green book, and a blue book. They've got three books.



3 books (-s = "s")




4 pens (-s = "z")



#### 2 pencil cases (-es = "iz")

#### 4a. 🚢 Describe and guess a picture.

Model. A: I can see a grey rubber, a green pen, a black ruler, a blue pencil case. B: Picture A.



### 4b. O Listen and guess: Which bag has Liz got? Які партфель у Ліз?

#### 4c. Read and guess: <u>Which bag has Alesya got?</u> Які партфель у Алесі?

Hello! My name's Alesya. This is my bag. I've got a blue pencil case. I've got a purple pen. I've got six pencils. I've got a white ruler. I've got a grey rubber. I'm a pupil! I'm happy! I like school!



5. 🔁 Grammar secret.

I'm **a pupil**. I've got **a** white <u>ruler</u>. I'm happy.

6. Speak about your bag. Listen to your classmates and count school things. Who has got the biggest bag? У каго самы вялікі партфель?

7. Zook and write about Liz and Mike.

Model. She's got a red book. He's got a red pen.



## 7

## Lesson 2. Can you give me a pencil?

**1a.** Uisten, read, and answer: <u>Who's got the</u> <u>school things?</u> У каго школьныя прылады?

Mike: Liz, I haven't got a pen. I haven't got a pencil. I haven't got a ruler. And I haven't got a rubber. Where's my pen? Where's my pencil? Where's my ruler? Where's my rubber?





Liz: Mike, look at Peter! He's got your pen and your pencil! And he's got your ruler and your rubber! Mike: Peter, have you got my pen? Peter: Yes! ... No, I haven't.

- **1b. \*** Read the story together, then read your role.
- 1c. 🖀 Act out the story.
- **2a. 1** Look, listen, and point to the pictures.
- Can you give me a pencil?
- A pencil?



- Yes, a pencil.
- Sure, here you are.
- Thank you, thank you.
- Can you give me a ruler?
- A ruler?
- Yes, a ruler.
- I haven't got a ruler. I'm sorry.
   I'm sorry.
- Don't worry. It's OK.

### 2b. 🖀 Read and say the chant.

## 3. 🔁 Grammar secret.

Can you give me a pencil? Can you help me, please?



### 4. 🚢 Role-play the school talk (see ex. 2a).

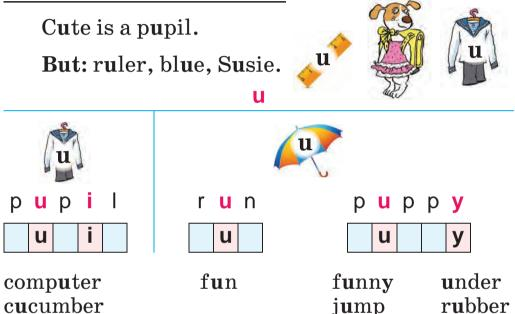
#### 

Model. I've got four pens.



## Lesson 3. Cute is a pupil.

**1a. 1a. Constant** Letter secrets. Listen, read, and answer: <u>What's the common sound in the phrase?</u> <u>What</u> <u>letter stands for the sound?</u>



**1b.**  $\bigcirc$  **C** Letter secrets. Listen, read, and answer: <u>What's the common sound in each phrase?</u> Look and guess why the letter <u>Ee</u> stands for different sounds.

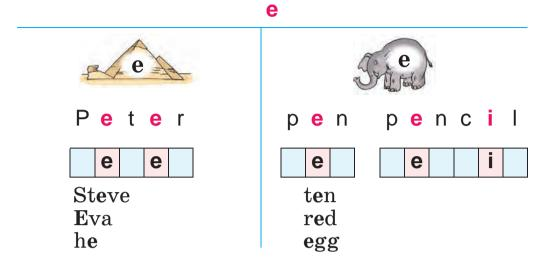
He's Peter, she's Eva.





Ten pencils are in the pencil case.





#### 2a. 🚢 Read the new words.



use the computer



the sun  $% \left( {{{\left( {{{{{{{{}}}}}} \right)}_{ij}}}_{ij}}} \right)$ 



lunch

Jenna



a net



Cute

Leo

62

## 2b. Chisten, read, and answer: <u>Why is Chuck an</u> unusual puppy? Чаму Чак незвычайнае шчаня?

**1.** Chuck is a puppy. His sisters Jenna and Cute are pupils. His brother Leo is a pupil, too. Chuck isn't a pupil. He can run and jump but he can't read. He can't use the computer.



2. "Mum, I want to go to school. School is fun!" Chuck is a pupil. He's got a bag, a pen, ten pencils, a ruler, and a rubber. He runs to school.



**3.** Suddenly<sup>1</sup> Chuck sees a plum tree. He's hungry. Lunch time! He sits under the tree and eats some blue plums. He likes them very much. Yummy!

4. Chuck looks at the sun: "Oh, no! I'm late!" He jumps up and runs. Oh, he can't see the net! He's stuck!<sup>2</sup> "Help! Help!"

<sup>1</sup>Suddenly – Раптам <sup>2</sup>He's stuck! – Ён заблытаўся!



5. Jenna, Cute and Leo run to Chuck and help him get out of<sup>1</sup> the net.
"Thank you very much!"

## **2c. 1 Listen and check.**

### 2d. 🐸 Perform at the Readers' Theatre.

## 2e. 🚢 True or false?

## <u>Model.</u> 1 – F.

- 1. Chuck has got three sisters.
- 2. He can run and jump.
- 3. He can use the computer.
- 4. He's got ten pens.
- 5. Chuck sits under the plum tree.
- 6. Chuck likes the red plums.

## **3.** Complete the sentences about you.

- 1. I've got ... pens and ... pencils.
- 2. I've got a ... ruler and a ... rubber.
- 3. I can run and ... .
- 4. I ... use the computer.
- 5. I help my ... .

 $^{1}$ get out of – выбрацца з

## 7

## Lesson 4. Is it near the board?

**1a. 1a** Listen and point to the correct picture.


Put<sup>1</sup> your pencil in the bag! In the bag, in the bag! Put your pencil in the bag! Put it in the bag!



Take<sup>2</sup> your bag and go to school! Go to school, go to school! Take your bag and go to school! Say goodbye to Mum!

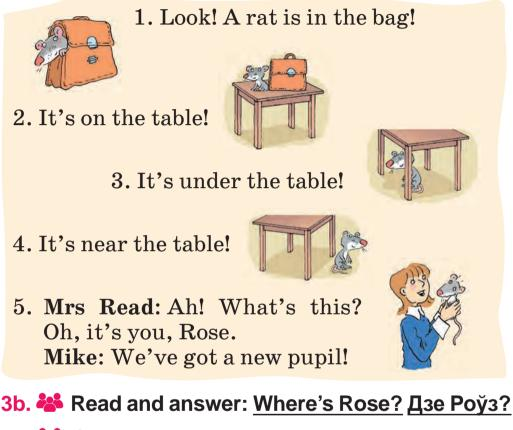
## 1b. 🐸 Read and say the chant.

## 2. 🚢 🛍 Picture dictionary.



<sup>1</sup> Put – Пакладзі <sup>2</sup> Take – Вазьмі

## **3a.** O Listen, look, and answer: <u>Who's the new</u> pupil? <u>Хто новы вучань?</u>



**3c. 4** Choose a role and read the story.

4a. 🏜 Speak to your classmate. <u>Where are Mikita's</u> school things? Дзе знаходзяцца школьныя прылады Мікіты?

Model. A: Where's the pencil case? B: It's on the desk.

66



#### 4b. 🚢 Play "A guessing game". <u>What is it?</u>

on the desk? in the bag? under the desk?

Is it on the board? on the chair? near the chair? near the bookcase? Yes, it is. No, it isn't.

It's a ...!

## 5. 📝 Write 5 sentences.

Model. 1. The pencil is on the bag.



Правообладатель Вышэйшая школа

## Lesson 5. In the classroom.

## 1. 🖓 🖀 Listen and sing the song.

I'm a pupil,	She's a pupil,	175
🍐 You're a pup		
🔪 He's a pupil,	too. They're pupils	s, too.

### 2. 🔁 Grammar secret.

I' <b>m</b> = I <b>am</b> You' <b>re</b> = You <b>are</b>	We' <b>re</b> = We <b>are</b> You' <b>re</b> = You <b>are</b>
He's = He is	They're = They are
She's = She is	
It's = It is	

### 3. 🚢 Fill in <u>am</u> / <u>is</u> / <u>are</u>.

My name (1) ... Mrs Read. I (2) ... a teacher. This (3) ... my school. It (4) ... very big. I've got



twenty pupils in my class. They (5) ... nice.

I (6) ... Mike and this (7) ... Liz. We (8) ... pupils. We like school. It (9) ... great! We (10) ... happy. **4a. Liz** and Mike draw a funny classroom. Match the questions to the answers.

<u>Model.</u> 1 – C.

- 1. Where's the mirror?
- 2. Where's Liz?
- 3. Where are the books?
- 4. Where are the chairs?
  - A. They're on the desks.
  - B. She's in the bookcase.
  - C. It's on the board.
  - D. They're near the door.

### 4b. 🚢 Ask and answer more questions.

#### 4c. 🌺 Play "A memory game". Describe the classroom.

Model. A (closes the eyes): The board is on the wall. The exercise books are on the floor. B: Yes! / No! Right! / Try again!

> the board the exercise books the chairs the books the bookcase the mirror the pupils the teacher Liz Mike



#### 5a. 🏜 Speak about your classroom. <u>Who will say</u> the last sentence? <u>Хто скажа апошні сказ?</u>

## Model. The teacher is near the board. The books are on the desks.

	on the chairs.
	on the desks.
	near the window.
is	near the door.
are	on the floor.
	near the board.
	near the desks.
	in the bookcase.

## **5b.** Write about your classroom and your school things.

<u>Model.</u> The teacher **is** near the board. My desk is near the wall. My pen is on the desk. My books **are** in the bag. ...

## Lesson 6. At the rat school.

1a. Look at the picture (ex. 1b) and speak about it.

<u>Model.</u> One rat is under the desk. The pencils are on the desks.





Liz: Look! What's this? Mike: What can you see?

Liz: I can see desks: one, two, three ... six desks. Mike: I can see exercise books and pencils on the desks.

Liz: I can see a bookcase near the window. Mike: I can see a big rat near the board! Liz: The rat is the teacher! Oh, it's a school! Mike: Let me see. One rat, two, three... One rat is under the desk. One rat is in the bag. One rat is near the door.

Teacher: Hello, pupils!

Rats: Hello! Teacher: Look at the board. Say the letters: C-A-T. Rats: C-A-T. Teacher: Good. What's this? Cat: Miaow! Rats: Can we go out, please? Teacher: Yes, please. It's a cat! Run!

### **1c. 4** Choose a role and read the story.

#### 1d. 🚢 Who is speaking?

- 1. Hello, pupils!
- 2. The rat is the teacher!
- 3. I can see exercise books and pencils on the desks.
- 4. Look at the board.
- 5. One rat is under the desk.
- 6. It's a cat! Run!
- 7. Oh, it's a school!
- 8. Say the letters: C-A-T.
- 9. I can see desks.
- 10. One rat is near the door.

#### 1e. 🖀 Act out the story.

## 7


## **2.** Dook at the rat school. Complete and write the sentences.

Model. 1. The teacher is near the board.

- The teacher is ....
   The exercise books are ....
   The bookcase is ....
   The cat is ....
   The pencils are ....
   The desks are ....
- 7. The board is ... .

## Lesson 7. School rules.


### 1a. <sup>1</sup> Listen and do.



#### **2a. Look**, read, and complete the sentences.

- 1. Don't sleep, <u>Ted</u>!
- 2. Don't ..., Liz!
- 3. Don't jump, ...!

- 4. Don't run, ...!
- 5. Don't hide, ...!
- 6. Don't ..., Mike!



- 2b. O Listen and check.
- 3. 🔁 Grammar secret.

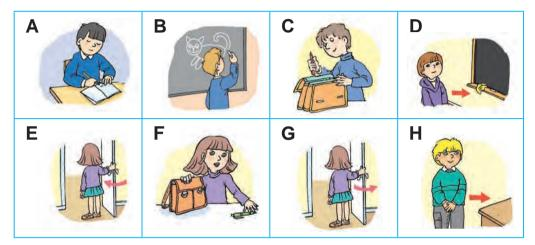
**Open** the book! **Don't run!** 

## 4a. A Read and match the sentences to the pictures.

<u>Model.</u> 1 – H.

- 1. Go to the table.
- 2. Take a pen.
- 3. Write "school" in your exercise book.
- 4. Put the pen in your bag.

- 5. Go to the board.
- 6. Draw a cat on the board.
- 7. Open the door.
- 8. Close the door.



4b. 4 Look at the pictures in ex. 4a and tell your classmates to do it.

5a. 🏜 Can you speak English in your English lesson? Match the questions with the answers.

1. I'm sorry I'm late.	A. Sure, here you		
Can I go to my seat?	are.		
2. Can you help me,	B. Yes, please.		
please?	C. Yes, please.		
3. Can you give me a	D. Sure. What's the		
pen, please?	problem?		
4. Can I go out?	-		

5b. 🕡 **¥** Listen and repeat.

**5c.** A Close your books and act out.

6a. 眷 Play "The last sentence" game. <u>What do</u> you do in the lessons? Што вы робіце на ўроках?

Model. We read in the lessons.

run swim read play speak draw write jump dance sing hide listen to eat drink fly

**6b.** Write 5 sentences about your lessons.


## Lesson 8. Ron and Bonny.

**1.**  $\bigcirc$   $\textcircled{}^{\oplus}$  Letter secrets. Listen, read, and answer: <u>What's the common sound in each phrase?</u> <u>What</u> <u>letters stand for the sounds?</u>

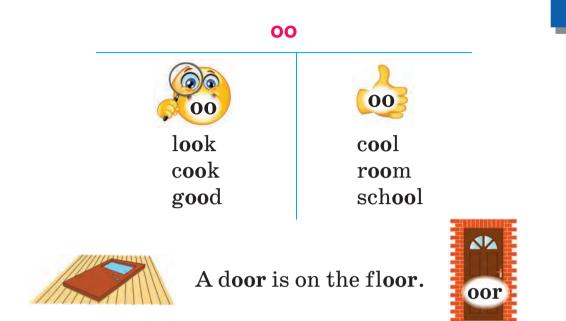
Look! A cook is on the book.







A cool room is in the school.



## 2a. Look at the picture. Choose the words and complete the story.

Hello! My name's Ron. I'm a (1. cook / book). I've got a (2. fox / dog), Bonny. She's a (3. long / good) dog. We're at (4. home / school). Look! Bonny is in the (5. room / bookcase). She's on the (6. door / floor).



"Ding-dong!" says the doorbell. Is it my brother Joe? No. Is it my sister Lolly? No. Is it my friend Mr Brook? No.

"Bonny, (7. go / stop) to the door! Open (8. the floor / the door)!"



"Woof! Woof!" What's this? Bonny sees a (9. nose / box) and stops. The box is on the (10. floor / room).


"Bonny, (11. open / close) the box!"

Bonny opens (12. the door / the box). Wow! She sees hot (13. frogs / dogs). She likes hot dogs. Yummy!

"Bonny! (14. Stop! / Open!) Don't eat the (15. book / box!)"

**2b. 1 Listen and check.** 

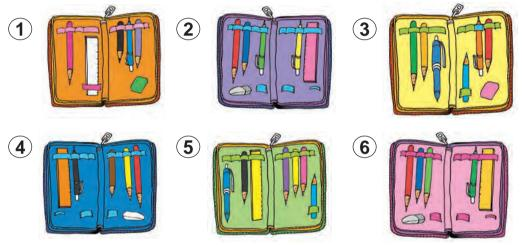
**2c. \*** Perform at the Readers' Theatre.



## Lesson 9. I'm in class 3 "A".

1. A Play "A guessing game". A: Choose a pencil case and speak about it. B: Listen and guess the pencil case.

<u>Model.</u> A: I've got a yellow ruler. I've got five pencils. I've got a blue pen. B: Number five!



#### 2a. Read Mike's project "I'm a pupil" and answer: What is the mistake in the picture? Якая памылка на малюнку?

Hi! My name's Mike. I'm eight. I'm a pupil. I'm in class 3 "A". I can read. I can write. I can speak English.

I've got a bag. It's blue. I've got a pink pencil case. I've got two pens, a purple pen and a green pen.



I've got ten pencils. I've got a grey rubber and a red ruler. I like school!

### 2b. 🚢 Answer the questions.

1. How old is Mike? 2. What class is he in? 3. What can he do? 4. What colour is his bag? 5. How many pens has he got? 6. How many pencils has he got? 7. What colour is his rubber?

3. <sup>ॐ</sup> Do the project "I'm a pupil". Зрабі праект «Я – вучань».

- Draw your bag and pencil case. Намалюй свой партфель і пенал.
- Write about you. Напішы пра сябе.
- Be ready to present your project. Будзь гатовы прадставіць свой праект.



Help box I'm ... . My name's .... I can ... . I've got ... . I like ... .

## Lesson 10. Animal school.

**1a.** Cook, listen, and answer: <u>What does Frog</u> give to his friends? Is Frog a good pupil? Што жабяня дае сябрам? Ён добры вучань?



Frog: Hooray! I'm a pupil! I can read, I can write, I can draw.Animals: What have you got?Frog: I've got a pen, a pencil, a ruler and a rubber.

Monkey: Hello! Frog: Hi! Monkey: I haven't got a pen. Can you give me a pen, please? Frog: Sure, here you are. Monkey: Thank you.





Rabbit: Hi! Frog: Hello! Rabbit: I haven't got a ruler. Can you give me a ruler, please? Frog: Sure, here you are. Rabbit: Thank you.

**Snake:** S-s-s. Hello, Frog! I haven't got a pencil. Can you give me a pencil, please?



**Frog:** Sure, here you are. **Snake:** Thank you.

Bee: Z-z-z. I haven't got a rubber.Can you give me a rubber, please?Frog: Sure, here you are.Bee: Thank you.





**Teacher:** Hello, pupils! Sit down. Open your exercise books. Take your pencils and draw your school. **Frog:** Oh, I haven't got a pencil. I haven't got a pen. I haven't got a ruler. I haven't got a rubber.

Monkey: Hello, Frog! Here's your pen. Thank you very much.

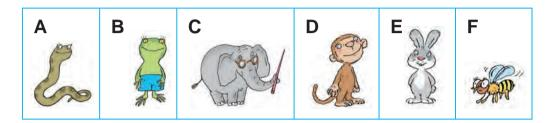
Rabbit: Here's your ruler. Thank you very much. Snake: Here's your pencil. Thank you very much. Bee: Here's your rubber. Thank you very much. Monkey: Here's a banana.

Frog: Thank you very much!



## **1b. 1b** Listen and point to the pictures.

1c. 🏜 Read and match the pictures to the sentences. <u>Who says it?</u> <u>Хто гэта гаворыць?</u>




- 1. I haven't got a rubber.
- 2. Here's a banana.
- 3. Can you give me a pencil, please?
- 4. Here's your ruler.
- 5. Take your pencils and draw your school.
- 6. Sure, here you are.
- 7. Thank you very much.

2. 🏶 Read the story together, then read your role: Frog, Monkey, Rabbit, Snake, Bee, Teacher.

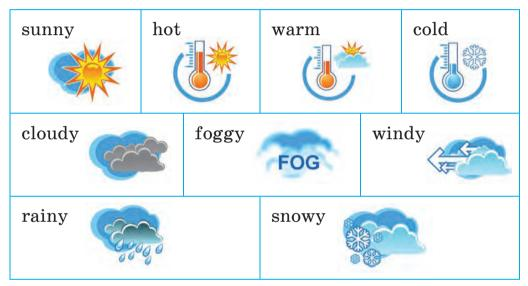
3. 眷 Act out the story.

- **4.** Write about the animals from the story.
- <u>Model.</u> 1. The rabbit has got a ruler **but** he hasn't got a rubber.

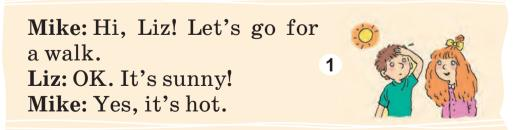


Lesson I. The Time Wachi

1. 🚢 🔁 Picture dictionary.



2a. C Listen, read, and answer: <u>What's the weather</u> like? <u>Why?</u> Якое надвор'е? <u>Чаму?</u>





Liz: It isn't hot. It's warm. Mike: And it's cloudy.



Liz: Oh, it's rainy. Mike: Yes, it is. And it's windy.

> Liz: Br-r-r! It's cold. Mike: Wow, it's snowy!

> > 5

Liz: It's foggy. I can't see you. Mike: I'm here. Look!



Liz: What's this? Mike: It's a Time Machine! All: Peter! Don't touch<sup>1</sup> it!

**2b.** Read together with a) your teacher; b) your group: group 1 – Mike, group 2 – Liz, then exchange your roles.

<sup>1</sup>Don't touch – Не чапай

## 3. 🔁 Grammar secret.

It's warm. It's cold.

4a. 🔂 Listen, look, and point to the correct picture.



#### 4b. 🚢 Read and guess the country.

- 1. It's cloudy and snowy. It's cold. It's -3 in ... .
- 2. It's sunny and cloudy. It's warm. It's 19 in ... .
- 3. It's snowy and windy. It's very cold. It's -16 in ... .
- 4. It's cold and snowy. It's -12 in ... .

- 5. It's warm and rainy. It's foggy. It's 13 in ....
- 6. It's cold. It's cloudy and rainy. It's 7 in ....
- 7. It's hot and sunny. It's 28 in ....

4c. 🏜 Make up your weather forecast for different countries. Зрабі свой прагноз надвор'я для розных краін.

5. Write about the weather in the pictures.

Model. 1. It's warm.



## Lesson 2. What's the weather like today?<sup>1</sup>

### **1a. 1a** Look, listen, and point to the pictures.

What's the weather like today? Is it sunny? Yes, it is. It's very hot.



8



What's the weather like today? Is it windy? No, it isn't. But it's very cold.

#### **1b. 4** Read and say the chant.

2. 🔁 Grammar secret.

It's sunny.it's = it isIs it sunny? - Yes, it is. / No, it isn't.It isn't sunny. = It is not sunny.isn't = is not

#### 3. 🚢 Play "A guessing game". Use flash cards.

Model. A: Is it windy? B: No, it isn't. A: Is it foggy? B: Yes, it is.



<sup>1</sup>What's the weather like today? – Якое сёння надвор'е?

## 4. **L** Choose and read the sentences about the picture.

- 1. It's warm. / It isn't warm.
- 2. It's sunny. / It isn't sunny.
- 3. It's windy. / It isn't windy.
- 4. It's rainy. / It isn't rainy.
- 5.I go for a walk. I see a cat. It's big. / It isn't big.



- 6. It's a little kitten. / It isn't a little kitten.
- 7. It's grey. / It isn't grey.
- 8. I like it. It's nice. / It isn't nice.

#### 5. Look outside. What's the weather like today?

6. Look at the pictures. Correct the mistakes and write the sentences.

Model. 1. It isn't hot. It's cold.

- 1. It's hot.
- 2. It's foggy.
- 3. It's warm.
- 4. It's cloudy.
- 5. It's windy.
- 6. It's cold.

90

# Lesson 3. Autumn, winter, spring, and summer.

## 1. 🚢 🔁 Picture dictionary.

Seasons



## **2a. 1** Look, listen, and point to the pictures.

Spring is green, Summer is bright, Autumn is yellow, Winter is white.



### 2b. 眷 Read and say the chant.

#### 3a. 🕜 Listen, read, and answer: <u>What season does</u> Liz like? Якая пара года падабаецца Ліз?

Liz: Oh! It's rainy and foggy. It's cold. Mike: It's autumn.



**Liz:** I don't like autumn. Let's fly away.<sup>1</sup>



Liz: It's snowy. Brr... it's very cold. Mike: It's winter. Liz: I don't like winter. Let's fly away.

Liz: It's warm. It's windy. 3 Mike: It's spring.

Liz: I don't like spring. Let's fly away.





Liz: It's hot. It's sunny. Oh! I like it! Mike: It's summer. Let's swim! Liz: Look! Crocodiles! Let's fly away!

**3b.** Read together with a) your teacher; b) your group: group 1 – Mike, group 2 – Liz, then exchange your roles.

### 4. 🚢 Speak about your favourite seasons.

<u>Model.</u> I like autumn. It's beautiful. But I don't like winter. It's cold and snowy.

<sup>1</sup> Let's fly away. – Давай паляцім адсюль.

## 5a. Read and guess: <u>What season is it?</u> Якая гэта пара года?

It's rainy. It's foggy. It's cloudy. It's windy. It's ...

**5b. 4** Make up your riddle about a season.

6. Write the words.

Model. Spring, ...

 $\mathbf{S} \mathbf{pring}$  colds now ysummer winterrain yautumn hot

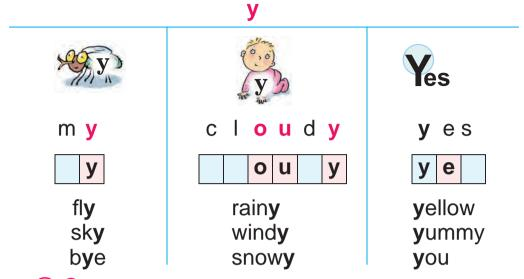
## Lesson 4. I can fly in the sky.

**1.**  $\bigcirc$   $\textcircled{}^{\oplus}$  Letter secrets. Listen, read, and answer: <u>What's the common sound in each phrase?</u> Look and guess why the letter <u>Yy</u> stands for different sounds.

I can fly. Bye-bye!

It's cloudy and rainy.





2. 
Comparison Content of Content

A mouse is on the cloud.

But: soup









sky



**1.** Bounty is a little mouse. She's got a little house. Her house is good.

Look! It's cloudy and rainy. Bounty sees two yellow ducks, Polly and Molly.

- You're lucky! You can fly but I can't. I'm not happy. Can you help me to fly?

- Yes, we can. Don't cry! But it's rainy. Let's fly on a sunny day.

2. Day 1. It's rainy. Don't cry, Bounty!

Day 2. It's rainy and windy. Don't cry, Bounty! Day 3. It's rainy, windy, and cloudy. Don't cry, Bounty!

Day 4. It's rainy, windy, cloudy, and foggy. Don't cry, Bounty!

Day 5. It's rainy, windy, cloudy, and cold. Don't cry, Bounty!

3. Day 6. Bounty looks at the sky. It isn't rainy. It isn't windy. It isn't cloudy. It isn't foggy. It isn't cold. It's sunny! – Polly! Molly! Look at the sky! It's sunny!





4. – OK, let's fly! Bounty puts a stick into her mouth. Polly and Molly take the stick and ... they fly! Look! Bounty is in the sky!

She's happy! She opens her mouth.

- I can fly! Goodbye!

– Goodbye, Bounty! You're funny!

3c. 🕡 🚢 Read the story in pauses. Listen and check.

**3d. 4** Perform at the Readers' Theatre.

**3e.** Put the sentences in the correct order.

<u>Model.</u> 1 – E.

- A. Polly and Molly are yellow ducks.
- B. Goodbye, Bounty!
- C. Bounty is in the sky. She's happy!

D. It's sunny. They can fly!

- E. Bounty is a little mouse.
- F. The little mouse wants to fly to the sky.
- G. Polly and Molly can help Bounty to fly.
- H. It's cloudy and rainy. They can't fly!
- I. Bounty opens her mouth.

## Lesson 5. We can ski in winter.

## 1. 眷 🖱 Picture dictionary.

play football	play volleyball	play tennis
play ice hockey	play badminton	play basketball
play snowballs	skate	ski

## 2a. A Read and match the pictures to the sentences. What are the children's names?

Model. Number 1 is Pat. She can play volleyball.

David can play football. Pat can play volleyball. Nick can play badminton.





Sam can play snowballs. Ben can play basketball. Nelly can play tennis. Fred can skate. Kitty can ski. Harry can play ice hockey.



2b. O Listen and check.

### 2c. 🚢 Play "A guessing game".

Model. A: Can you ski? B: No, I can't. A: Can you play tennis? B: Yes, I can. A: You're Nelly. B: Right.

### 3. 眷 Play "The last sentence" game.

Model. I can ski in winter.

I can

ski	in summer.
swim	in autumn.
play basketball	in winter.
play ice hockey	in spring.

4. Look and answer: <u>What can they do?</u> <u>What</u> <u>can you do?</u> <u>Што яны ўмеюць рабіць?</u> <u>Што ты</u> <u>ўмееш рабіць?</u>

Model. 1. They can play snowballs. 2. She can skate.



5a. Look at the chart (p. 100) and make up sentences. Use and, or, but. What sports do the girls like? What sports do the boys like?

<u>Model.</u> Liz can skate **and** play volleyball. She can't play football **or** ice hockey.

Mike can play football **but** he can't play ice hockey.

	Liz	Eva	Mike	Ben
ALL	$\checkmark$	$\checkmark$	×	
				×
	$\checkmark$	×		×
		×	~	
<b>O</b>	×		$\checkmark$	$\checkmark$
	×		×	$\checkmark$

**5b.** Write true sentences about your family. Use <u>and</u>, <u>or</u>, <u>but</u>.

I My mum My dad My sister My brother My granny My grandad My pet

## Lesson 6. What can you do in spring? **1a. 1a** Look, listen, and point to the pictures.

What can you do in spring? What can you do? What can you do?

I can dance and sing. And you?

What can you do in summer? What can you do? What can you do? I can swim. And you?

What can you do in autumn? What can you do? What can you do?

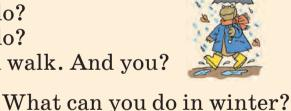
I can go for a walk. And you?

What can you do? What can you do? I can skate and ski. And you?

1b. 眷 Read and say the chant.

2. 🕀 Grammar secret.

What can you do in winter? - I can skate in winter.







### 3. 🚣 Look and speak about seasons.

<u>Model.</u> A: What can you do in summer? B: I can play badminton in summer.



#### 4. 🚢 Read and correct three mistakes.

- 1. It's summer. It's hot and snowy. We can swim in summer.
- 2. I like autumn. It's windy and rainy. We can play snowballs in autumn.
- 3. I like spring. It's warm and sunny. We can ski and skate in spring.



#### 5. 🟜 Speak about you. <u>What seasons do you like?</u> Якія поры года ты любіш?

<u>Model.</u> I like winter. It's cold and snowy. I can play ice hockey in winter. I can ski and play snowballs.

## 6. 📝 Write: What do they say? Што яны кажуць?

Model. 1. I like autumn. I can play football in autumn.



## Lesson 7. Can you play ice hockey?

1. 
 Content of the common sound? What letters stand for the sound?
 Content of the sound?









backpack



brick







clock



breadstick

103

snack

**2b.** O Listen, read, and answer: <u>Which picture is</u> <u>the odd one?</u> Які малюнак лішні?



This is Mrs Tuck. She says: "Cluck! Cluck! Cluck!"

She's got two chicks, Rick and Nick.

"Hello, Rick!", says his big Brother Nick. "Take this backpack." "Is it a snack?"

"No, it's a puck. And a hockey stick." Rick is happy. "Thanks, Brother Nick!"

He plays ice hockey near the rock. He plays ice hockey round the clock<sup>1</sup>.

<sup>&</sup>lt;sup>1</sup> round the clock – круглыя суткі

"Tick-tock! Tick-tock!" says the clock. Rick sits on the bricks and eats some breadsticks.

**2c. 1 Listen and check.** 

2d. 🐸 Perform at the Readers' Theatre.

3. 
 Letter secrets. Listen, read, and answer: <u>What's the common sound?</u> <u>What letters stand for</u> <u>the sound?</u>

I sing in spring "Ding-dong!

Ding-ding!"



## 4a. C Listen, read, and answer: <u>What can the king</u> do? Што ўмее рабіць кароль?

This is a king (кароль). He's got a ring (пярсцёнак). He goes to Hong Kong to play ping-pong<sup>1</sup>. His way is long.<sup>2</sup> He sings a song. Bluebells sing along<sup>3</sup>: "Ding-dong! Ding-dong!" When the king sings, he gets two wings (крылы).

<sup>1</sup> ping-pong – настольны тэніс

<sup>2</sup>His way is long. – Шлях яго доўгі.

<sup>3</sup>Bluebells sing along – Званочкі падпяваюць His wings are strong<sup>1</sup>. He can fly to Hong Kong! What a beautiful thing<sup>2</sup> – bluebells in spring! "Ding-dong! Ding-ding!" they sing to the king.



4b. 🖓 🚢 Read the poem in pauses. Listen and check.

**4c. 4e** Perform at the Readers' Theatre.

## Lesson 8. Let's play football.

**1a. 1a** Look, listen, and point to the pictures.

It's a hot summer day<sup>3</sup>. Let me see<sup>4</sup>, let me see. We can swim, we can run, You and me, you and me.




<sup>1</sup>strong – моцныя

<sup>2</sup>What a beautiful thing – Якая прыгажосць

<sup>3</sup>day – дзень

<sup>4</sup>Let me see – Дай падумаць

It's a foggy autumn day. Let me see, let me see. We can play, we can hide, You and me, you and me.





It's a cold winter day. Let me see, let me see. We can skate, we can ski, You and me, you and me.

It's a windy spring day. Let me see, let me see. We can dance, we can sing, You and me, you and me.



**1b. 4** Read and then sing the song.

Mike: Hi, Liz! Liz: Hi, Mike. Mike: How are you? Liz: I'm sad<sup>1</sup>.



 $1 \operatorname{sad} - \operatorname{сумная}$ 

Mike: Let's play volleyball. Liz: M-m-m... Mike: Let's play football. Liz: No, thank you. I don't like football. Mike: Let's go for a walk. Liz: Sorry, I can't. Mike: Let's have some ice cream. Liz: That's a good idea!<sup>1</sup> I like ice cream!

**2b.** Read together with a) your teacher; b) your group: group 1 – Mike, group 2 – Liz, then exchange your roles.

## 3. 🚢 Role-play "Let's play!"

Model. A: It's warm and sunny. Let's play tennis! B: No, thank you. A: Let's go for a walk! B: That's a good idea!

A: It's ... (hot, sunny, warm, windy, foggy, rainy, snowy, cloudy, cold). Let's ... (read a book! play football! play snowballs! draw! go for a walk! dance!)

<sup>1</sup>That's a good idea! – Гэта добрая ідэя!



**B:** Sorry, I can't. No, thank you. / That's a good idea! OK.

## 4. 📝 Write the sentences.

Model. 1. It's snowy. Let's go for a walk!

- 1. Itssnowyletsgoforawalk
- 2. Itshotletsswim
- 3. Itswarmletsplaybadminton
- 4. Itscoldletsplayicehockey
- 5. Itssunnyletsgoforawalk

# Lesson 9. What's your favourite season?

 1a.
 Look and say: What can Peter do in spring, summer, autumn, and winter?

 што Пітэр можа рабіць вясной, летам, восенню і зімой?



#### **1b.** Read and check.

**Spring.** In spring it's warm and sunny. I can go for a walk and play football in spring.

**Summer.** In summer it's hot and sunny. I don't go to school. I can swim in summer.

Autumn. In autumn it's cloudy, foggy, and rainy. I like the trees in autumn. They're red, yellow, and brown. I can go for a walk.

Winter. In winter it's cold and windy. I can ski. We have Christmas<sup>1</sup> in winter. It's fun!

My favourite season is summer.

## **1c. ি** Listen and answer: <u>What mistake does Peter</u> <u>make?</u> Якую памылку зрабіў Пітэр?

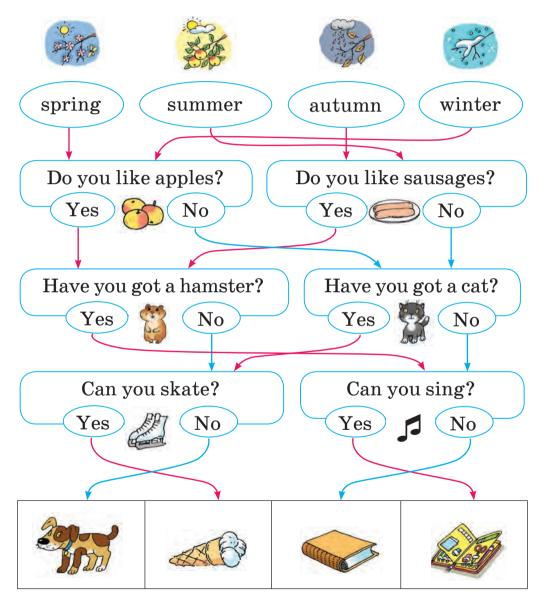
2. 🌾 Do the project "My seasons tree". Зрабі праект «Дрэва сезонаў».

- Draw your own seasons tree. Намалюй сваё дрэва сезонаў.
- Write about every season. Напішы пра кожную пару года.
- Be ready to present your project. Будзь гатовы прадставіць свой праект.

<sup>&</sup>lt;sup>1</sup>Christmas – Каляды

## 3. 🚢 🙆 Play the board game.

#### What's your favourite season?



## Lesson 10. The Ugly Duckling.

1. Look (ex. 2) and answer: <u>What seasons can</u> you see in the pictures? <u>What's the weather like?</u> Якія поры года ты бачыш на малюнках? <u>Якое</u> надвор'е намалявана на іх?

2. C Listen, read, and answer: <u>Who likes the Ugly</u> Duckling? <u>Каму падабаецца Гадкае Качаня?</u>

1

# It's summer. It's hot and sunny. Look at the duck. She has five eggs in the nest<sup>1</sup>: four little eggs and one big egg. Crack! Crack! Crack! Crack! Four little ducklings! Crack! Oh! What a big duckling!



Mum: Let's go to the water! Let's swim and play!

**Ducklings:** Wow! It's fun!

Mum: Let's go to the farm<sup>2</sup>!

<sup>1</sup> nest – гняздо <sup>2</sup> farm – ферма

Big Ducks: What beautiful little ducklings! What an ugly big duckling! The little ducklings play on the farm. Ugly Duckling: Let's play together<sup>1</sup>! Ducklings: You're an ugly big duckling! We don't like you! Goodbye! Ugly Duckling: Hello, Rabbits! Let's play together! Rabbits: You're an ugly big duckling! We don't like you! Goodbye!

#### $\mathbf{2}$

It's autumn. It's windy and rainy. The ugly duckling is cold.

**Ugly Duckling:** Hello, Dog! Can I go into your house?

**Dog:** No, you can't! You're an ugly big duckling! I don't like you! Goodbye!



<sup>1</sup>together – разам

#### 3

It's winter. It's very cold and snowy. Man: Oh! Hello, duckling! You're cold! I've got a big house. Come in, please!



Ugly Duckling: I like the house. It's nice and warm. Let's play, children! Children: You're an ugly big duckling! We don't like you! Goodbye!

## 4

It's spring. It's warm.

**Ugly Duckling:** What beautiful birds<sup>1</sup>! They can fly!

Swans<sup>2</sup>: Hello! How are you?

Ugly Duckling: I'm fine, thanks.



Swans: Let's fly!

Ugly Duckling: What? I'm an ugly big duckling...

<sup>1</sup>birds – птушкі <sup>2</sup>swans – лебедзі

Swans: Look into the water! Ugly Duckling: Oh, I'm not an ugly big duckling! I'm... I'm... Swans: You're a beautiful big swan!

3. Shoose a role and read the story: Author, Mum, Ducklings, Big Ducks, Ugly Duckling, Swans, Rabbits, Dog, Man, Children.

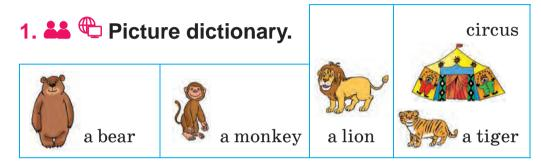
4. 🐸 Perform at the Readers' Theatre.

5. Choose the right words and write the sentences.

- 1. The Ugly Duckling is little / big.
- 2. The Ugly Duckling has got four / five brothers and sisters.
- 3. The ducklings play in the water / in the water and on the farm in summer.
- 4. The big ducks like / don't like the Ugly Duckling.
- 5. The dog is near / in the house.
- 6. The Ugly Duckling can fly in autmn / in spring.
- 7. The Ugly Duckling is a beautiful big swan / duck.

## UNIT 9. I love animals.





## **2a. 1** Look, listen, and point to the pictures.

We're at the circus, We're at the circus, We're at the circus. Oh, it's fun!

We can see a tiger, One, two, three. The tiger can jump For you and me.

We can see a bear, One, two, three. The bear can dance For you and me.



G

We can see a lion, One, two, three. The lion can run For you and me.

We can see a monkey, One, two, three. The monkey can draw For you and me.



2b. 眷 Read and sing the song.

#### **3a.** Read and guess: <u>What animal is it?</u> Якая гэта жывёліна? (See ex. 2a.)


I'm a ... . I'm big. I'm brown. I'm at the circus. I can dance and climb trees.

3b. 🚢 Make up your riddles.

#### 4a. 🚢 Look at the pictures and make sentences.

Model. A bear is on the chair.

Three monkeys are on the bear.



4b. 🏜 Play "A memory game". <u>Where are the ani-</u> mals? Дзе знаходзяцца жывёлы?

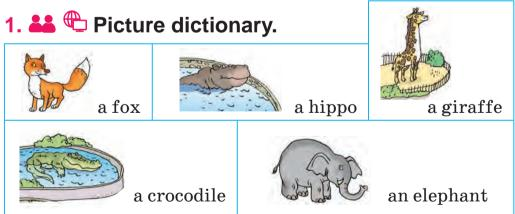
Model. A: A bear. – B: A bear is on the chair.

**5.** Write about the animals (ex. 4a).

Model. Bears can climb trees. Bears can't fly.

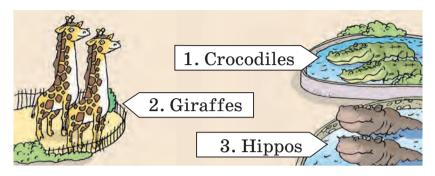
jump fly run climb trees hide swim walk

## Lesson 2. At the zoo.



9

**2a.**  $\bigcirc$  Listen, read, and match. <u>What's missing?</u> <u>Model.</u> 1 – D.



**A.** They're from Africa. They're very big. They're grey. They can swim very well. They eat grass<sup>1</sup>. They drink water.

**B.** They're from Africa. They're yellow and brown. They're very big. They can run. They eat leaves<sup>2</sup> and grass. They drink water.

**C.** They're from India. They're grey. They're very big. They've got long noses. They can swim. They can't jump. They eat leaves, grass, apples, and bananas. They drink water.

**D.** They're from Africa. They're long. They're green. They can swim and hide. They eat meat and drink water.

<sup>&</sup>lt;sup>1</sup>grass – трава

<sup>&</sup>lt;sup>2</sup>leaves – лісце

## **2b. Are the sentences true or false?**

- 1. Hippos are from Africa.
- 2. Giraffes are yellow and black.
- 3. Elephants have got long noses.
- 4. Crocodiles can hide.
- 5. Elephants are from Belarus.
- 6. Hippos eat apples and bananas.

# **2c.** Choose one animal and get ready to speak about it.

lions	monkeys	tigers	bears
giraffes	crocodiles	hippos	elephants

#### 2d. 🐸 Be a zoo guide. Speak about your animal.

#### **2e. 4** What animals do you like? Why?

<u>Model.</u> I like elephants. They've got big ears and long noses. They're big, and they can run.

Help box					
beautiful	nice	funny	big	little	

3a. 🚢 Speak about foxes.

-Help box -

Belarus red beautiful run jump chicken fish water

## **3b.** Write about foxes.

 $(\mathbf{1})$ 

## Lesson 3. A funny animal.

**1.** Look, read, and guess the animals.

**1.** It isn't big. It isn't red. It isn't from Belarus. What is it?



2. They aren't little. They aren't brown. They aren't from America. What are they?

## 2. 🔁 Grammar secret.

I'm not = I am not	It isn't = It is not
You <b>aren't</b> = You <b>are</b>	We <b>aren't</b> = We <b>are not</b>
not	You <b>aren't</b> = You <b>are not</b>
He <b>isn't</b> = He <b>is not</b>	They <b>aren't</b> = They <b>are</b>
She $isn't = She is not$	not

# 3. **L** Complete the story about the picture. Choose the right sentences.

I've got a friend. His name's Danny. ...

He's a cat. / He isn't a cat. He's a dog. / He isn't a dog. He's an elephant. / He isn't an elephant.

He's big. / He isn't big.

His ears are big. / His ears aren't big.



His nose is long. / His nose isn't long. His eyes are black. / His eyes aren't black. We're in my house. / We aren't in my house. We're at the zoo. / We aren't at the zoo. We are happy. / We aren't happy. We're friends. / We aren't friends.

## 4a. 🚢 Correct the mistakes.

<u>Model.</u> A bear isn't little. It's big. Monkeys **aren't** green. They're brown.



**4b.** Write about the picture (see ex. 4a).

5a. 45 <sup>1</sup> Play the board game: throw a dice in each section, say the sentence, and write down the number.

This is	It's from
<ol> <li>a tiger</li> <li>a crocodile</li> <li>a bear</li> <li>an elephant</li> <li>a giraffe</li> <li>a lion</li> </ol>	<ol> <li>Africa</li> <li>Belarus</li> <li>America</li> <li>Russia</li> <li>Britain</li> <li>India</li> </ol>

It's	It's got
1. pink	1. a long nose
2. blue	2. a little nose
3. purple	3. a big mouth
4. orange	4. long ears
5. green	5. big ears
6. yellow	6. long hair
It can	It likes
1. run	1. meat
2. swim	2. bananas
3. climb trees	3. carrots
4. dance	4. fish
5. fly	5. sausages
6. skate	6. ice cream

5b. Draw your funny animal and speak about it. Listen to other stories. <u>Whose story is the funniest?</u> Чый расказ самы смешны?

## Lesson 4. Vanessa, a happy hippo.

1a. 🕜 Listen, read, and answer: <u>What can Vanessa</u> do? <u>Што ўмее рабіць Ванэса?</u>

```
My name's Vanessa. I'm a hip-
po. I haven't got a friend. I'm
sad.
```






Hippo: Hello, tigers! Let's play together! **Tigers:** Hello! Can you play football? Hippo: Sorry, I can't. **Tigers:** Goodbye, hippo!

Hippo: Hello, rabbits! Let's play together! Rabbits: Hello! Can you play volleyball? Hippo: Sorry, I can't. Rabbits: Goodbye, hippo!





Hippo: Hello, giraffes! Let's play together! **Giraffes:** Hello! Can you play basketball? Hippo: Sorry, I can't. Giraffes: Goodbye, hippo!

Hippo: Hello, butterflies! Let's play together! **Butterflies:** Hello! What's your name? Hippo: Vanessa.

Butterflies: What a beautiful name! Can you dance, Vanessa?

Hippo: Sorry, I can't. Butterflies: Let's dance together! Hippo: That's a good idea! I like it! I can dance! I can dance! I'm happy! 5

**1b.** Read together with a) your teacher; b) your group: group 1 – Vanessa, group 2 – Tigers, group 3 – Rabbits, group 4 – Giraffes, group 5 – Butterflies, then exchange your roles.

## 2. Are the sentences true or false?

- 1. The giraffes can play football.
- 2. The rabbits can play basketball.
- 3. The giraffes can play volleyball.
- 4. Vanessa is a butterfly.
- 5. Vanessa can play basketball.
- 6. Vanessa is happy.

#### 3. 👪 Who says it?

- 1. I haven't got a friend. I'm sad.
- 2. Hello! Let's play together!
- 3. Can you play football?

- 4. Can you play volleyball?
  5. Can you play basketball?
  6. Can you dance?
  7. Sorry, I can't.
- 8. Goodbye, hippo!
- 9. Let's dance together!
- 10. I can dance!
- 4. 🐸 Act out the story.

## 5. Match and write sentences.

Model. The tigers can play football.

The tigers		dance.
The rabbits	can	play football.
The giraffes	can't	play volleyball.
The butterflies		play basketball.
Vanessa		

## Lesson 5. My passport.

- 1. 🚣 Look and speak about the characters.
- <u>Model.</u> My name's Liz. I've got a mum and a dad. I can draw. I like oranges.

		can	like
	$\checkmark$ $\checkmark$	A A A A A A A A A A A A A A A A A A A	
	✓ ✓		
	$\checkmark$ $\checkmark$		6
Contraction of the second	* *		
-	✓ ✓	and argen	

## 2a. O Listen and guess: Who's speaking?



#### **2b. L** Read and complete the story.

My name's Alisa. I'm nine. I'm from Belarus. I've got blue ... and long fair hair. I've got a big family. I've got a mum, a dad, a little brother, a granny, and a ... . I'm a pupil. I can draw, ..., and sing. I like chicken, cakes, ..., and ... . Yummy!

# 2c. 🏜 Look at Maxim's passport (ex. 2a). <u>What</u> does he say? Што ён гаворыць?

#### 2d. 🚢 Read and Disagree.

<u>Model.</u> Alisa isn't a teacher. She's a pupil. Alisa hasn't got dark hair. She's got fair hair. Alisa can't fly. She can draw.

Alisa is a teacher. She's twelve. She's from Britain. She's got dark hair. She's got a big nose. She's got a little sister. She can climb trees. She can fly.

Maxim is nine. He's got long hair. He's got a little brother. He can climb trees and dance.

# 3. 🏺 Do the project "My passport". Зрабі праект «Мой пашпарт».

- Draw pictures and write about you. Намалюй малюнак і напішы пра сябе.
- Be ready to present your project. Будзь гатовы прадставіць свой праект.

## Lesson 6. Message in a bottle.<sup>1</sup>

**1.** O Listen, read, and answer: <u>Where's the little</u> rabbit? Дзе знаходзіцца маленькі трус?



What a nice day! It's sunny.
It's hot. Let's play volleyball.
Sorry, I don't like volleyball.
Let's swim in the river.

OK. The water's warm.I like summer. And you?I like summer too.





- Liz, look!

- What's this? A bottle? Let's open it!

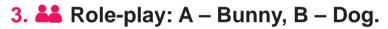
- Wow! A message! Let's read it.

Help! I'm Mummy Rabbit. I've got a little son<sup>2</sup>. His name's Bunny. He's lost.<sup>3</sup> Please, help!

Mummy Rabbit.

<sup>1</sup> Message in a bottle. – Пасланне ў бутэльцы. <sup>2</sup> son – сын <sup>3</sup> He's lost. – Ён згубіўся.  Play "The last sentence" game. Speak about the animals.

Model. A: The dog can sing. B: The dog is funny.



- 1. What's your name?
- 2. Where are you from?
- 3. How old are you?
- 4. What's your favourite season?
- 5. What's your favourite colour?
- 6. What's your favourite number?
- 7. Have you got ...?
- 8. Do you like ...?
- 9. Can you ...?

#### 4a. 🚢 Make up a story.

I'm a rabbit. My name's ... I'm from ... I'm ... .



I've got ... eyes and a ... nose. I've got a mum, .... I like ... . I can ... . My favourite colour is ... . My favourite number is ... . My favourite season is ... .



4b. Tell your story to the class, then listen to your classmates' stories. <u>Whose story do you like? Чый</u> расказ табе падабаецца?

**4c. Write about Bunny.** 

## Lesson 7. A present for mum.

 1a. 
 Comparison
 <thComparison</th>
 Comparison
 Comparison

This is a little monkey. His name's Didi. He's nice and funny. He's got little black eyes, a little nose, little ears, and short brown hair. He can jump and climb trees very well. Didi has got a mum, Mrs Lili. She's very beautiful. Today is her birthday. **Didi:** I want to draw my mum and give her the picture!



Didi takes his pencil and draws a picture of his mum. He draws a face, two eyes, two ears, a nose, a mouth and brown hair. **Didi:** I like my picture! My mum is very beautiful. I want to show<sup>1</sup>

the picture to my friend, Bunny the Rabbit. Bunny: Hello, Didi! What's this? Didi: Hello, Bunny. It's a picture of my mum. Do you like it? Bunny: Yes, I do, but I don't like the

ears. They're very short. Draw long ears.



**Didi:** OK, thank you very much. I want to show the picture to my friend, Ella the Elephant. **Ella:** Hello, Didi! What's this?

Didi: Hello, Ella. It's a picture

of my mum. Do you like it?

**Ella:** Yes, I do, but I don't like the nose. It's very short. Draw a long nose.

**Didi:** OK, thank you very much. I want to show the picture to my friend, Simba the Lion.

<sup>&</sup>lt;sup>1</sup> show – паказваць

Simba: Hello, Didi! What's this? Didi: Hello, Simba. It's a picture of my mum. Do you like it? Simba: Yes, I do, but I don't like the hair. It's very short. Draw long hair.



**Didi:** OK, thank you very much. I want to show the picture to my friend, Brett the Tiger.



Brett: Hello, Didi! What's this?Didi: Hello, Brett. It's a picture of my mum. Do you like it?Brett: Yes, I do, but I don't like the mouth. It's very little. Draw a big mouth.

**Didi:** OK, thank you very much. Mum! Mum! Happy birthday!

Mum: Thank you. What's this? Didi: A picture. It's you. Do you like it? Mum: Sure, I like this picture. And I love you, my dear son! Let's eat the birthday cake!



**1b.** Read together with a) your teacher; b) your group: 1 – Author, 2 – Didi, 3 – Mum, 4 – Bunny, 5 – Ella, 6 – Simba, 7 – Brett, then exchange your roles.

1c. A Complete the sentences. Fill in the words: big, <u>little</u>, <u>short</u>, <u>long</u>.

- 1. The elephant has got ... ears.
- 2. The tiger has got a ... mouth.
- 3. The monkey has got ... ears.
- 4. The rabbit has got ... ears.
- 5. The lion has got ... hair.
- 6. The monkey has got ... hair.
- 7. The elephant has got a ... nose.

## 2. 🚢 Play "A guessing game".

# Model. A: Has it got a long nose? – B: No, it hasn't.

A: Has it got long hair? – B: No, it hasn't.

**A:** Has it got short brown hair? – **B:** Yes, it has.

A: A monkey! - B: Right!

## 3a. 🚢 Who says it?

- 1. I want to draw my mum.
- 2. What's this?
- 3. It's a picture of my mum. Do you like it?

4. I don't like the hair. Draw long hair.

5. I don't like the ears. Draw long ears.

6. I don't like the mouth. Draw a big mouth.

7. I don't like the nose. Draw a long nose.

#### **3b. 4** Act out the story.

## 4. Draw a picture of your mum and write about her.

This is my mum. Her name's ... . She's got ... eyes. She's got a ... nose. She's got a ... mouth. She's got ... hair. I love my ... !

## Lesson 8. Goodbye, friends!

#### **1a. Liz's story and find 4 mistakes.**

Hi, I'm Liz. I'm from Britain. I'm four. I've got a sister and a brother. I'm a teacher.

I've got red hair and blue eyes. I've got a little nose and a little mouth.

I can sing and dance. I can't climb trees.

I like pizza and ice cream.

I've got a cat. Her name's Nikki. She's got black and white hair, blue eyes, a pink nose and a little mouth. She's my friend.

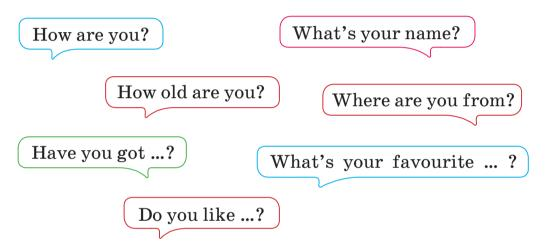
## **1b. \*** Make up Mike's, Peter's, Rose's, Susie's and Lucky's stories.

## Lesson 9. Party "Tigers" and "Lions".

## 1. 眷 Present your team. Прадстаўце сваю каманду.

<u>Model.</u> We're Tigers. We're big. We're from Africa....


2. 🐸 Walk and speak. "Tigers" speak with "Lions".



- 3a. 眷 Sing the Alphabet song.
- **3b. 4** Play the "I spy" game.
- <u>Model.</u> Tiger: I spy with my little eye something in this room beginning with the sound 'r'. Lion: A ruler!

4. 🏶 Take part in a readers' contest. Choose a funny / happy story from this book and read it.

5. **\*** Take part in a drama competition. Choose one story and act it out.



6. **\*** Take part in a song competition. Sing a song from this book.

## Lesson 10. Planet English.

**1a. 1a** Listen and match. Model. **1**– G.

A. Your favourite food.

1. My favourite animal is a tiger. Tigers are big and beautiful. They're orange and black. They can run and jump. Tigers like meat.

............

..............



2. My favourite season is winter. Snow is beautiful. I can skate and ski. We have Christmas in winter. It's fun!

3. My room is beautiful. I've got a brown bed. I've got a desk and two chairs. I've got a computer on the table. I've got a bookcase. It's near the bed.

C. Your room.

4. My favourite food is chicken and potatoes. Yummy! I like bananas, oranges, and apples. I don't like cheese and lemons.

## 1b. 🖀 🙆 Play the board game. Speak about you.

5. I've got a big family. I've got a mum, a dad, a sister, and a little brother. This is my mum. Her name's Helen. She's got blue eyes and long hair.

G. Your favourite animal.

F. Your favourite season. 6. I've got a dog. His name's Lucky. He's big and nice. He's brown. Lucky can run, jump, swim, and play football. He can't climb trees. I love my dog.

E. Your family.

D. Your school bag. 7. This is my school bag. It's blue. I've got a red pencil case. I've got three pens: blue, red, and green. I've got eight pencils. I've got a pink rubber and a white ruler.

140

Правообладатель Вышэйшая школа

## Vocabulary.

#### Unit 5

apple – яблык banana – банан bread – хлеб cake – пірожнае; торт carrot – морква cheese – сыр chicken – курыца chocolate – шакалад coffee – кава **cucumber** – агурок drink – піць eat – есці (ежу) egg – яйка fish – рыба hot dog – хот-дог (булачка з гарачай сасіскай) **ice cream** – марожанае **јат** – джэм, варэнне jelly – жэле **јиісе** – сок lemon – лімон meat – мяса milk – малако orange – апельсін **pizza** – піца

potato – бульба soup – суп sweet – цукерка tea – чай, гарбата tomato – памідор water – вада yoghurt – ёгурт

#### Unit 6

armchair – крэсла **bed** – ложак bookcase – кніжная шафа carpet – дыван chair – крэсла computer – камп'ютар desk – пісьмовы стол, парта door – дзверы **flat** – кватэра floor – падлога house – дом **in (a desk)** – у (парце) **lamp** – лямпа **mirror** – люстэрка **on (a desk)** – на (парце) sofa – канапа

 table – стол

 telephone – тэлефон

 TV – тэлевізар

 under (a desk) – пад (партай)

 window – акно

#### Unit 7

bag – партфель board – дошка **book** – кніга close – зачыняць draw – маляваць exercise book – сшытак give – даваць go to school – ісці ў школу listen – слухаць **near** – каля **ореп** – адчыняць **реп** – ручка pencil – аловак pencil case – пенал pupil – вучань put – класці read – чытаць rubber – гумка ruler – лінейка school – школа sit down – садзіцца

speak English – гаварыць па-англійску stand up – уставаць take – браць, прымаць teacher – настаўнік they – яны we – мы write – пісаць

#### Unit 8

autumn – восень cloudy – пакрыты хмарамі cold – халодны foggy – туманны go for a walk – ісці на прагулку hot – гарачы play badminton – гуляць у бадмінтон play basketball – гуляць у баскетбол play football – гуляць у футбол play ice hockey – гуляць у хакей play snowballs – гуляць у снежкі play tennis – гуляць у тэніс

play volleyball – гуляць у валейбол rainy – дажджлівы skate – катацца на каньках ski – хадзіць на лыжах snowy – снежны spring – вясна summer – лета sunny – сонечны warm – цёплы windy – ветраны winter – зіма

#### Unit 9

bear — мядзведзь circus — цырк crocodile — кракадзіл elephant — слон fox — ліса giraffe — жырафа hippo — бегемот lion — леў monkey — малпа tiger — тыгр zoo — заапарк



Спіс запазычаных ілюстрацый, размешчаных у вучэбным дапаможніку для выкарыстання ў адукацыйным працэсе

#### (Назва ўстановы адукацыі)

Наву- чальны год	Імя і прозвішча вучня	Стан вучэбнага дапаможніка пры атрыманні	Адзнака вучню за карыстанне вучэбным дапаможнікам
20 /			
20 /			
20 /			
20 /			
20 /			

Вучэбны дапаможнік выдадзены за кошт сродкаў дзяржаўнага бюджэту для фондаў бібліятэк па заказе Міністэрства адукацыі Рэспублікі Беларусь.

Вучэбнае выданне

#### Лапіцкая Людміла Міхайлаўна Калішэвіч Ала Іванаўна Сеўрукова Таццяна Юр'еўна Седунова Наталля Міхайлаўна

#### АНГЛІЙСКАЯ МОВА

Вучэбны дапаможнік для 3 класа ўстаноў агульнай сярэдняй адукацыі з беларускай мовай навучання

У дзвюх частках

Частка 2



2-е выданне, перагледжанае і дапоўненае

Электронны дадатак

Рэдактары В.І. Канопа, В.В. Ракіцкая. Мастацкі рэдактар Т.Ю. Таран. Камп'ютарная вёрстка Ю.М. Трусевіч. Карэктары В.І. Канопа, В.В. Ракіцкая, Т.К. Хваль. Падпісана да друку 02.11.2023. Фармат 70×90/16. Папера афсетная. Гарнітура «SchoolBook». Друк афсетны. Ум. друк. арк. 10,53 + 0,29 (форз.). Ул.-выд. арк. 4,42 + 0,08 (форз.) + 4,0 (эл. дадат.). Тыраж 8266 экз. Заказ 1478.

Рэспубліканскае ўнітарнае прадпрыемства «Выдавецтва "Вышэйшая школа"». Пасведчанне аб дзяржаўнай рэгістрацыі выдаўца, вытворцы, распаўсюджвальніка друкаваных выданняў № 1/3 ад 08.07.2013. Пр. Пераможцаў, 11, 220004, Мінск e-mail: market@vshph.com http://vshph.com

Рэспубліканскае ўнітарнае прадпрыемства «Выдавецтва "Беларускі Дом друку"». Пасведчанне аб дзяржаўнай рэгістрацыі выдаўца, вытворцы, распаўсюджвальніка друкаваных выданняў № 2/102 от 01.04.2014. Пр. Незалежнасці, 79/1, 220013, Мінск.